



AGBQ-30B

BUILT-IN 30" BBQ GRILL WITH DUAL BURNERS



HE INFORMATION CONTAINED IN THIS DRAWING IS THI OLLE PROPERTY OF SUPERIOR EQUIPMENT SOLUTION: VC. ANY REPRODUCTION IN PART OR AS WHOLI VITHOUT WRITTEN PERMISSION FROM SUPERIOR QUIPMENT SOLUTIONS, INC. IS PROHIBITED

DRAWN BY: ADRIAN CRISCI CREATED: 8/31/2009 7:40:08 AM PROJECT TITLE:

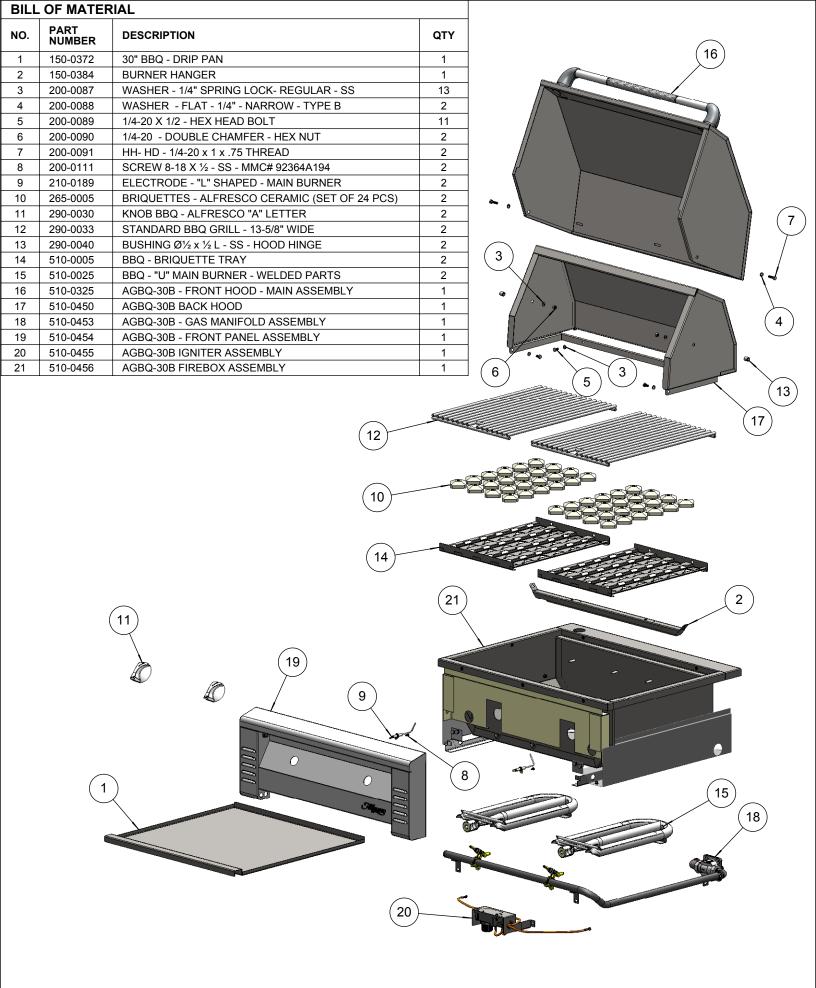
ABGQ-30B

AGBQ-30B - BUILDER'S MODEL

DRAWING TITLE:

DRAWING NO.:

500-0081





DRAWN BY: ADRIAN CRISCI CREATED: 8/31/2009 9:08:01 AM PROJECT TITLE: AGBQ-30B

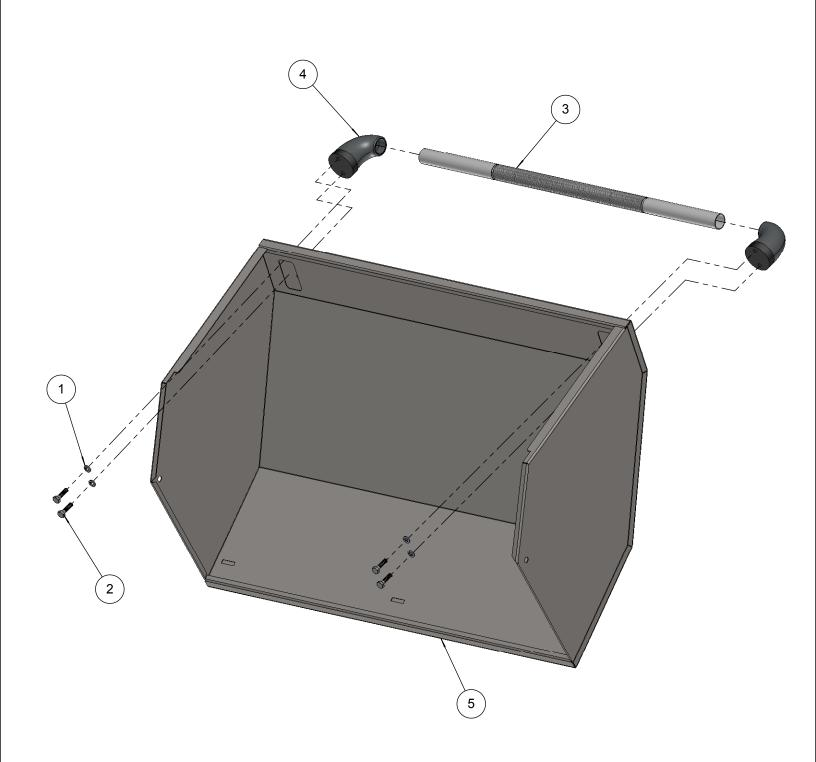
DRAWING TITLE:

AGBQ-30B - BUILDER'S MODEL

DRAWING NO.:

500-0081A

BILL OF MATERIAL			
NO.	PART NUMBER	DESCRIPTION	QTY
1	200-0087	WASHER - 1/4" SPRING LOCK- REGULAR - SS	4
2	200-0091	HH- HD - 1/4-20 x 1 x .75 THREAD	4
3	290-0029	HANDLE BAR - 24" KNURLED	1
4	290-0063	HANDLE - END CAP ASSEMBLY	2
5	510-0326	AGBQ-30B - FRONT HOOD - WELDED PARTS	1





THE INFORMATION CONTAINED IN THIS DRAWING IS THI SOLE PROPERTY OF SUPERIOR EQUIPMENT SOLUTIONS INC. ANY REPRODUCTION IN PART OR AS A WHOLE WITHOUT WRITTEN PERMISSION FROM SUPERIOR EQUIPMENT SOLUTIONS, INC. IS PROHIBITED

DRAWN BY: ADRIAN CRISCI CREATED: 8/31/2009 11:20:52 AM PROJECT TITLE: AGBQ-30B

DRAWING TITLE:

AGBQ-30B - FRONT HOOD - MAIN ASSEMBLY

DRAWING NO.:

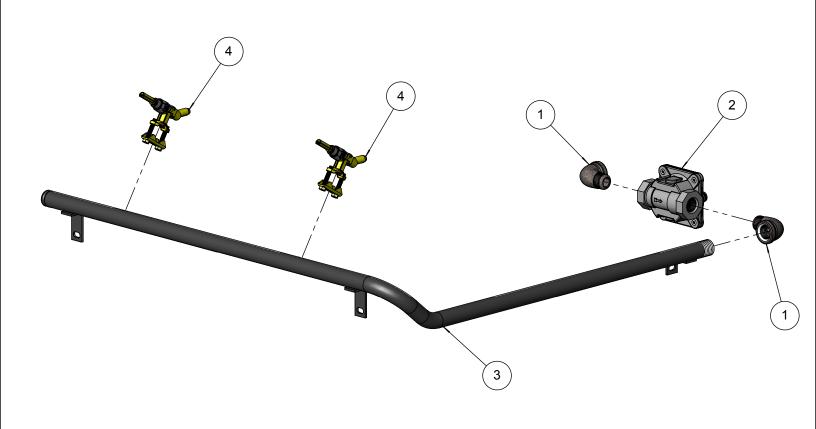
510-0325

BILL OF MATERIAL			
NO.	PART NUMBER	DESCRIPTION	QTY.
1	200-0274	ELBOW 90°- CAST IRON - 1/2" FPT x 1/2" MPT	2
2	220-0280	REGULATOR GAS - MAXITROL RV48CL440002	1
3	220-0391	AGBQ-30B GAS MANIFOLD	1
4	SEE NOTE	GAS VALVE - ANGLED WITH ORIFICE >>> SEE NOTE	2

NOTE: THE GAS VALVES WILL CHANGE DEPENDING UPON THE GAS SUPPLY.

FOR NATURAL GAS (NG) USE PART NUMBER 290-0064

FOR LIQUID PROPANE (LP) USE PART NUMBER 290-0065



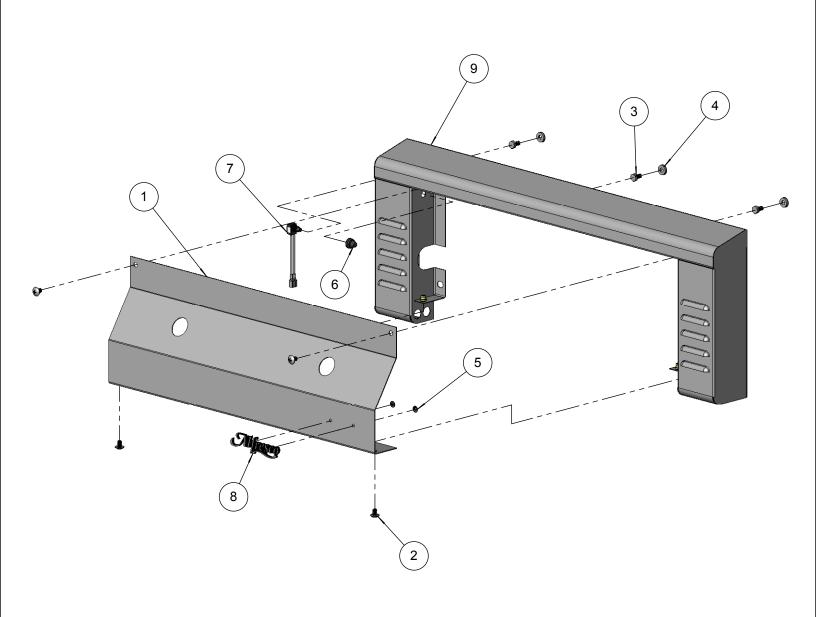
DRAWN BY: ADRIAN CRISCI CREATED: 8/31/2009 2:50:05 PM AGBQ-30B

DRAWING TITLE:

DRAWING NO.:

510-0453

BILL OF MATERIAL			
NO.	PART NUMBER	DESCRIPTION	Defa ult/Q TY.
1	100-0969	AGBQ-30B - FRONT PANEL	1
2	200-0086	1/4-20 X 3/8 - TRUSS HEAD - PHILIPS SCREW	4
3	200-0089	1/4-20 X 1/2 - HEX HEAD BOLT	3
4	200-0092	1/4 X 1/8 X 5/8 FLAT WASHER - SPACER	3
5	200-0093	WASHER - PUSH LOCK 1/8" ID X 3/8" OD (FOR LOGO)	2
6	210-0198	SWITCH - WEATHER BOOT & CAP	1
7	210-0443	SWITCH BBQ IGNITER ONLY- OFF-[ON] MOMENTARY	1
8	290-0031	LOGO - ALFRESCO	1
9	510-0021	30" BBQ - FRONT - WELDED PARTS	1





EQUITMENT GOLOTIONO, INC. IO TROTIBITED.	
DRAWN BY: ADRIAN CRISCI	
CREATED: 8/31/2009 2:22:26 PM	

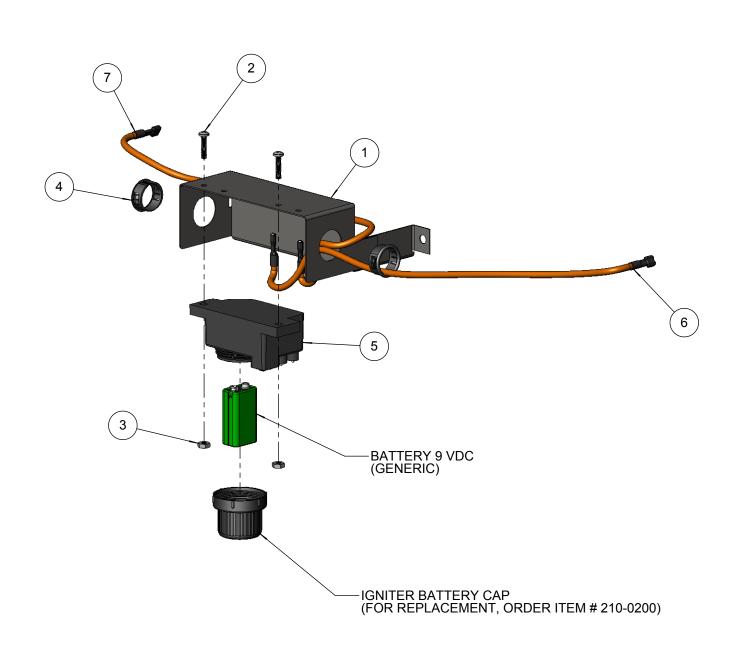
PROJECT TITLE:	AGBQ-30B

AGBQ-30B - FRONT PANEL ASSEMBLY

DRAWING NO.:

510-0454

BILL	BILL OF MATERIAL			
NO.	PART NUMBER	DESCRIPTION	QTY.	
1	100-0903	IGNITER HOLDER BRACKET	1	
2	200-0079	8-32 X 3/4 - PAN HEAD - PHILIPS SCREW	2	
3	200-0080	8-32 - DOUBLE CHAMFER - HEX NUT	2	
4	200-0081	BUSHING HEYCO OCB-1000 - PART # 2878	2	
5	210-0195	IGNITER MODULE - 2 POINTS (WITH CAP)	1	
6	210-0211	BBQ IGNITER WIRE - 18.5" - 1/4"+1/8" F-SPADE	1	
7	210-0213	BBQ IGNITER WIRE - 11" - 1/4' X 1/8" F-SPADE	1	





THE INFORMATION CONTAINED IN THIS DRAWING IS THE SOLE PROPERTY OF SUPERIOR EQUIPMENT SOLUTION ON.C. ANY REPRODUCTION IN PART OR AS A WHOLE WITHOUT WRITTEN PERMISSION FROM SUPERIOR EQUIPMENT SOLUTIONS, INC. IS PROHIBITED.

DRAWN BY: ADRIAN CRISCI CREATED: 8/31/2009 2:41:57 PM PROJECT TITLE:

AGBQ-30B

DRAWING TITLE:

AGBQ-30B IGNITER ASSEMBLY

DRAWING NO.:

510-0455